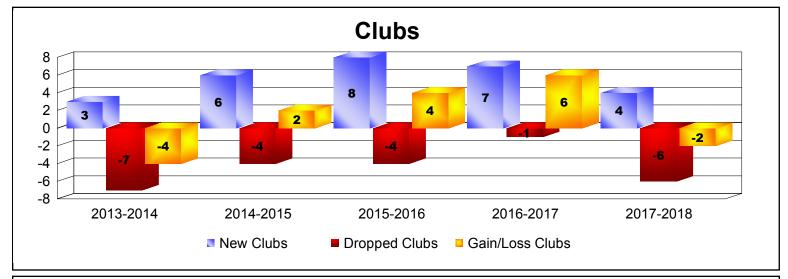
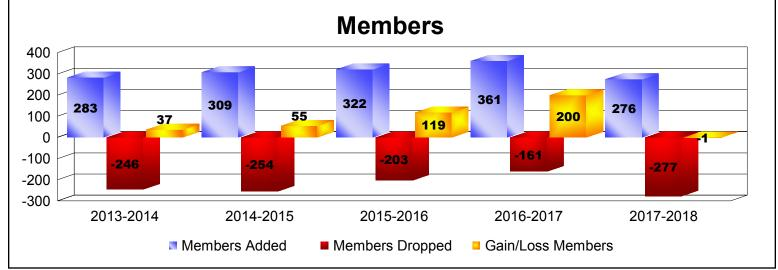
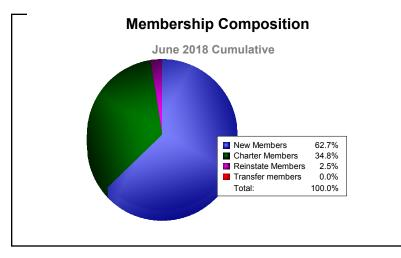
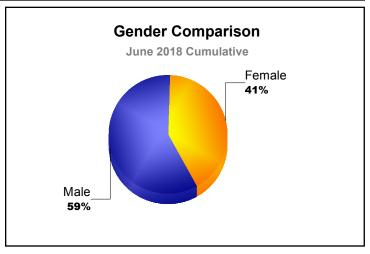
Year	New Clubs	Dropped Clubs	Gain/ Loss Clubs	New Members	Charter Members	Reinstate Members	Transfer Members	Total Member Added	Total Members Dropped	Gain/ Loss Members
2013-2014	3	-7	-4	162	75	35	11	283	-246	37
2014-2015	6	-4	2	112	153	41	3	309	-254	55
2015-2016	8	-4	4	115	199	6	2	322	-203	119
2016-2017	7	-1	6	193	161	4	3	361	-161	200
2017-2018	4	-6	-2	173	96	7	0	276	-277	-1
Average	6	-4	1	151	137	19	4	310	-228	82



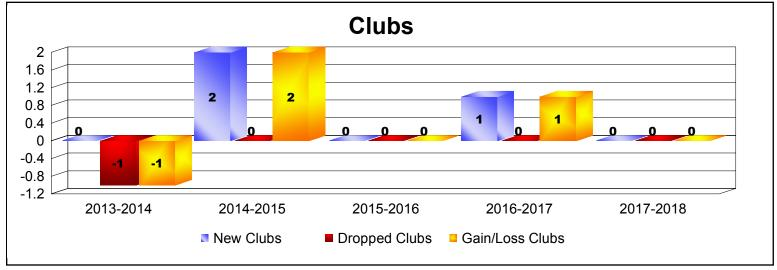


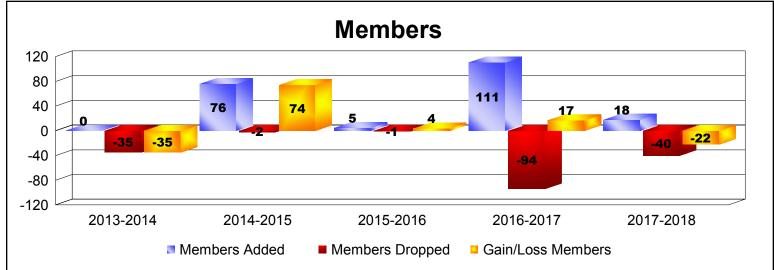


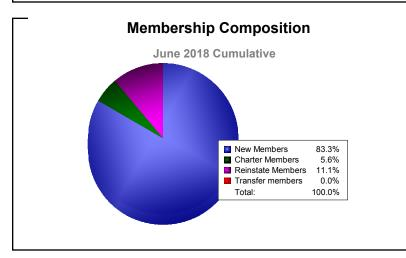


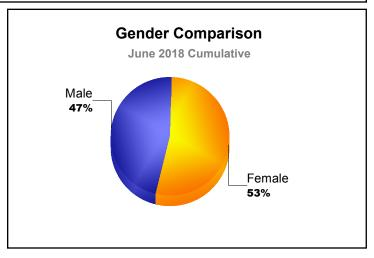
MBR0065 Page 1 of 4 8/27/2018 9:24:05AM

Year	New Clubs	Dropped Clubs	Gain/ Loss Clubs	New Members	Charter Members	Reinstate Members	Transfer Members	Total Member Added	Total Members Dropped	Gain/ Loss Members
2013-2014	0	-1	-1	0	0	0	0	0	-35	-35
2014-2015	2	0	2	0	76	0	0	76	-2	74
2015-2016	0	0	0	5	0	0	0	5	-1	4
2016-2017	1	0	1	56	51	3	1	111	-94	17
2017-2018	0	0	0	15	1	2	0	18	-40	-22
Average	1	0	0	15	26	1	0	42	-34	8



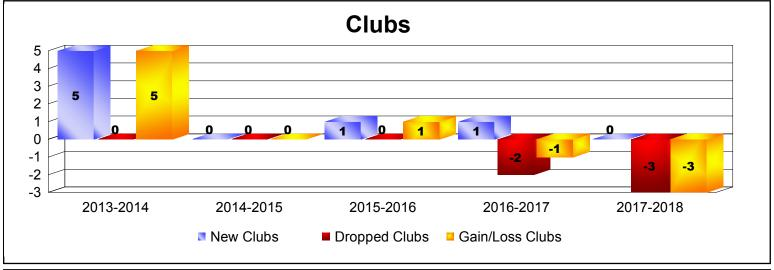


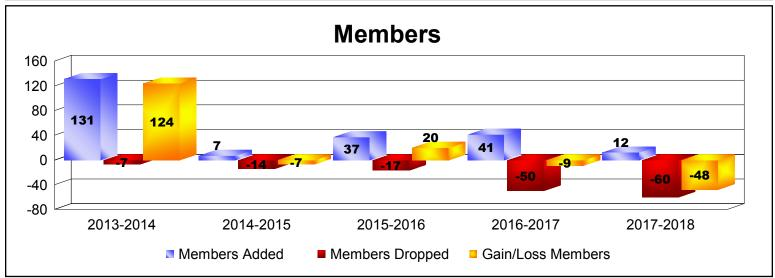




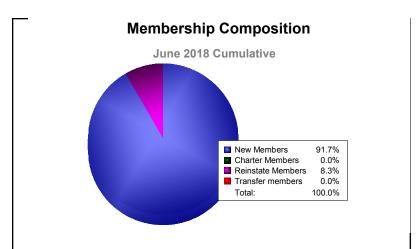
MBR0065 Page 2 of 4 8/27/2018 9:24:05AM

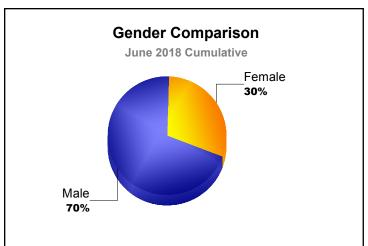
Year	New Clubs	Dropped Clubs	Gain/ Loss Clubs	New Members	Charter Members	Reinstate Members	Transfer Members	Total Member Added	Total Members Dropped	Gain/ Loss Members
2013-2014	5	0	5	7	124	0	0	131	-7	124
2014-2015	0	0	0	6	0	1	0	7	-14	-7
2015-2016	1	0	1	12	25	0	0	37	-17	20
2016-2017	0	-2	-2	11	0	0	0	11	-50	-39
2016-2017	1	0	1	0	30	0	0	30	0	30
2017-2018	0	-2	-2	11	0	1	0	12	-30	-18
2017-2018	0	-1	-1	0	0	0	0	0	-30	-30
Average	1	-1	0	7	26	0	0	33	-21	11





MBR0065 Page 3 of 4 8/27/2018 9:24:05AM





MBR0065 Page 4 of 4 8/27/2018 9:24:05AM